

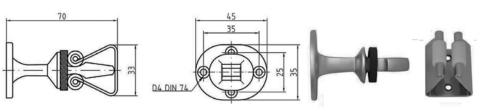
Clamping Marine Door Holders

Page -3-1-1

CLAMPING TYPE DOOR HOLDERS: "HANDS-FREE" OPERATION

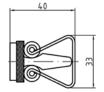
lzerwaren Order numbers

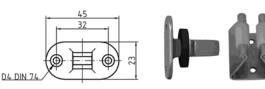
> 31.78A **Clamping model door holder** For medium heavy doors; brass and STAINLESS STEEL Distance 70 mm / 2 ³⁄₄"



#31.78A Distance 70 mm / 2 3/4"

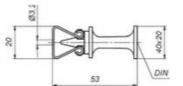
31.078 **Clamping model door holder** For medium heavy doors; brass Distance 40 mm / 1 ½"





#31.078 Distance 40 mm ~ 1 1/2" Chrome plated Brass

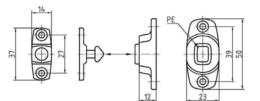
31.432 **Clamping model door holder** For light doors, brass Distance 55 mm / 2 3/16"





#31.432 Distance 55 mm ~ 2 3/16" Brass for small cabinet doors

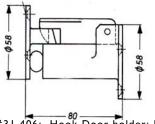
31.118 Clamping model door holder For light doors 316 stainless steel Distance 15 mm / 5/8" Clamps through rubber socket






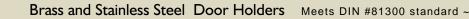
#31.118: in STAINLESS STEEL; Distance 15 mm ~ 5/8"

31.406 **Hook Door holder**; heavy duty Distance 80 mm; chrome plated brass





#31.406: Hook Door holder; heavy duty Distance 80 mm; Chrome Plated Brass



Page -3-1-2



31.710 Hook model door holder For medium to heavy doors; 316 stainless steel Distance 60 mm / 2 3/8". With spring loaded catch

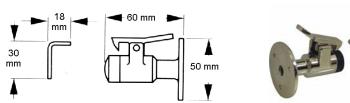
- 31.712 Hook model door holder For medium to heavy doors; 316 stainless steel Distance 86 mm / 3 3/8". With spring loaded catch
- 31.713 Hook model door holder For medium to heavy doors; 316 stainless steel Distance 102 mm / 4 inch. With spring loaded catch
- 31.714 Hook model door holder For medium to heavy doors; 316 stainless steel 90 degree Angle distance 50 mm / 2". With spring loaded catch
- Hook model door holder (236) 31.236 For medium to heavy doors; Distance 65 mm \sim 2 1/2" Chrome Plated Brass



#31.236 Door holder with hook

- 31.36A Hook model door holder (236A) For medium to heavy doors; Stainless steel Distance 95 mm \sim 3 3/4" Chrome Plated Brass
- 31.513 Hook model door holder (2513) For light doors Distance 42 mm \sim 1 5/8" Chrome Plated Brass





#31.710: Hook door holder spring loaded; Distance 60 mm or 2 3/8" STAINLESS STEEL



#31.712: Hook door holder spring loaded; Distance 86 mm or 3 3/8" STAINLESS STEEL

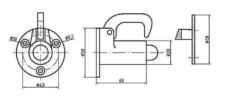


#31.713: Hook door holder spring loaded; Distance 102 mm or 4" STAINLESS STEEL



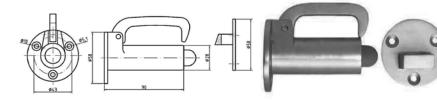


#31.714: As above; 90 degree angle; distance 50 mm C to C or 2" STAINLESS STEEL Spring loaded

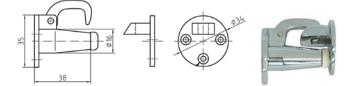




#31.236: Hook Door holder, Back to back side plates: Distance 65mm or 2 1/2"



#31.36A: Hook Door holder; Back to back side plates: Distance 95 mm \sim 3 $\frac{3}{4}$ ";



#31.513: Hook door holder; Distance 42 mm / I 5/8" Chrome Plated Brass

IZERWAREN INC. Tel.: **954-763-6686** Fax.: **954-522-6903** for Exceptional European Hardware



- Special Door Holders
- Rattle free and sea-water resistant

Door holder with hook #32.010

For heavy doors: 220 lbs Center buffer distance floor: 50 mm / 2" 4 ½" high x 3 1/8" long x 3 ½: wide Available in anodized aluminum and STAINLESS STEEL

- Bracket, piston and spring stainless steel
- floor mounted
- spring loaded
- with toggle for locking / non locking



32.010N

32.010K

#32.010N Cam without lock in open position #32.010K Cam with Key Lock allowing for dead locking in open and in closed position

#32.1610 bottom raising plate 20 mm

Door holder with hook #32.096

For heavy doors: 220 lbs Distance from wall: 140 mm / 5 1/2" 3 ¾" high x 5 ½" long x 2 3/8" wide Heavy anodized aluminum; bracket, piston and spring: stainless steel

- wall mounted •
- spring loaded
- with toggle for locking / non locking
- swivels 10 degrees to either side

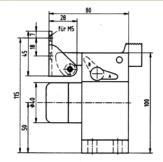
Door holder with hook #32.1012

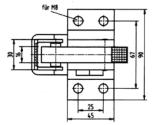
For heavy doors: 220 lbs Distance from wall: 140 mm / 5 1/2" 3 ¾" high x 5 ½" long x 2 3/8" wide Heavy anodized aluminum; bracket, piston and spring: stainless steel

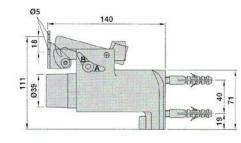
- wall mounted
- spring loaded
- with toggle for locking / non locking
- rigid wall mointed

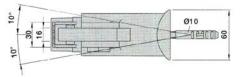
Push Model Door holder #32.047 Medium duty, for doors up to 50 kg. Floor mounted.

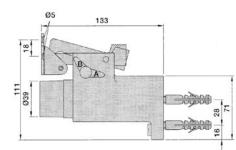
4 1/8" High x 2 ¾" Wide Available in aluminum Foot operated; Can be used exterior. Seawater resistant.















#32.1012 Spring loaded hook type door holder. Rigid wall mounted. Cam lock in open position. FINISH: ALUMINUM SILVER



#32.047 Push Type Door holder Floor mounted distance floor to hook: FINISH: ALUMINUM SILVER

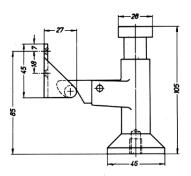
© IZERWAREN INC. Tel.: 954-763-6686 Fax.: 954-522-6903 for Exceptional European Hardware

Page 3-2



#32.010 Spring loaded hook type door holder. Lock ing in open positison FÍNISH: **ALUMINUM OR STAINLESS STEEL** SEAWATER RESISTANT. 32.1610 bottom raising plate 20 mm Finish: Aluminum / black only.








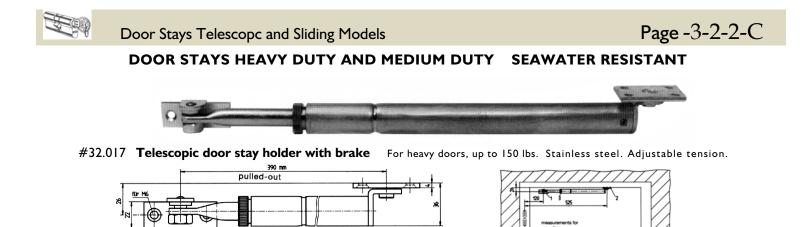
32.558 shim 10 mm

ALL MODELS BELOW ARE SPECIAL ORDER ONLY



SPRING LOADED DOOR STOPS - MEDIUM DUTY AND HEAVY DUTY SEAWATER RESISTANT



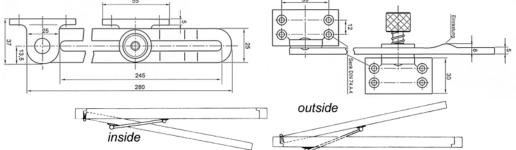


Installation sample with angle bracket 33.065A mounted outside


mounted inside.

© IZERWAREN INC. Tel.: 954-763-6686 Fax.: 954-522-6903 for Exceptional European Hardware

#33.065F Door stay heavy duty for doors up to 200 lbs. with flush brackets with brake and endstop polished stainless steel



Installation diagrams door stay 33.065F with flush brackets

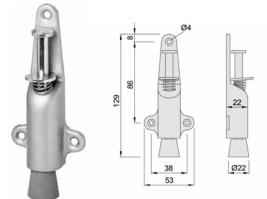


#32.500 Telescopic door stay holder with brake For medium heavy doors, up to 80 lbs. Stainless steel. Adjustable tension by turning nut. Stroke: 225 mm. Stainless steel. Overall length: Center to Center Brackets: 575 / 350 mm.

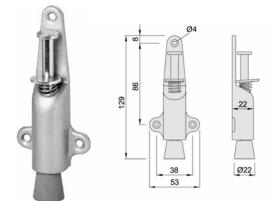
€

Door Holders Push Type

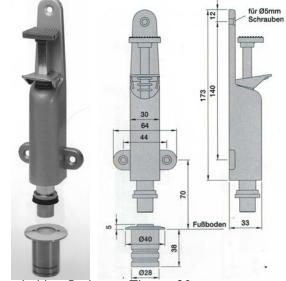
Page -3-2-3-1



32.0241 Door holder, Push type Throw: 25 mm \sim 1" **STAINLESS STEEL - Seawater resistant**



32.024 Door holder, Push type Throw: 25 mm \sim 1" **BRASS LAQUERED** - Seawater resistant

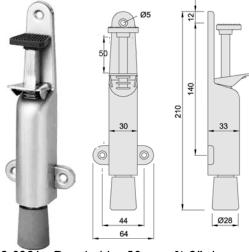


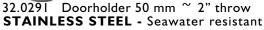
32.1038 Door holder, Push type Throw: 30 mm for use with in Floor Receiver 32.K42 **STAINLESS STEEL**

5 210 30 33 Ø28 44 64 **32.029** Doorholder 50 mm \sim 2" throw **BRASS LAQUERED** - Seawater resistant

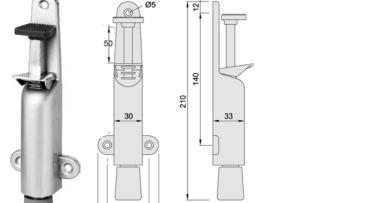
85 129 38 Ø22 50

32.021 Door holder, Push type Throw: 25 mm \sim 1" **ALUMINUM ANODIZED - Seawater resistant**





32.0293 In anodized aluminum: No stocking. Special order minimum quantity purchase required. Seawater resistant.



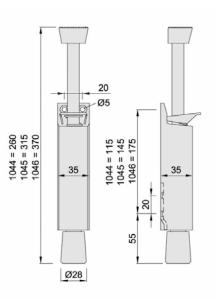




32.0442 Doorholder 90 mm ~ 3.5" throw **ALUMINUM ANODIZED** - Seawater resistant

ALUMINUM ANODIZED - Seawater resistant

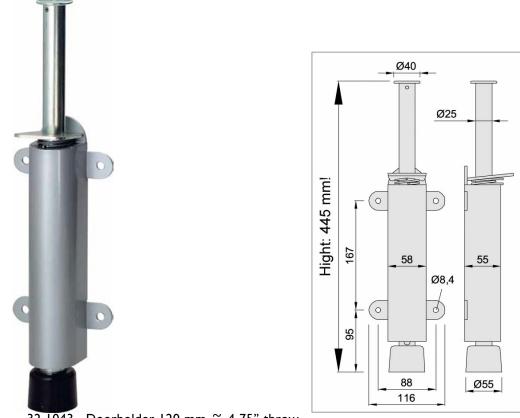
32.0443 Doorholder 120 mm \sim 4.75" throw



Max. door weight 80 kg

Max. door weight 80 kg

Max. door weight 80 kg



32.1043 Doorholder 120 mm ~ 4.75" throw STEEL LAQUERED - MAX DOOR WEIGHT 200 KG COMMERCIAL GRADE

Above models are SPECIAL ORDER ONLY

© IZERWAREN.COM Tel.: 954-763-6686 Fax.: 954-522-6903 for Exceptional European Hardware

Solid Brass Ajar Hooks, Stainless steel

Izerwaren Order numbers Door ajar hooks For full size doors Double swinging Hook length + bracket length = working length Add 25 mm for working length

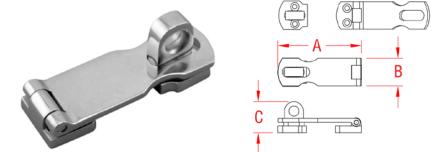
33.3851 Hook length: - 3" 33.3852 Hook length: - 4"

33.3852LT Hook plate separate

316 Stainless steel

33.3851 Ajar Hook Length 3 inch 33.3852 Ajar Hook Length 4 inch 3.3852 Ajar Hook Length 4 inch

A= 3 and 4 incl B= 1.48 inch C= 0.82 inch



#33.3853 The Heavy Duty Safety Hasp is precision cast and easily installed using #8 fasteners.

 $\begin{array}{l} A= \ 3 \ inch \\ B= \ I \ inch \\ C= \ I.16 \ inch \end{array}$

46.3853 **Safety hasp** 3 inch Heavy Duty 316 Stainless steel В

A

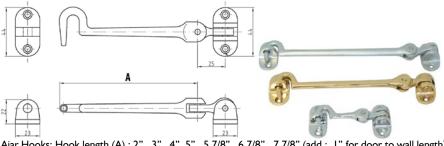
Solid Brass Ajar Hooks, Stainless steel and Brass Door Stays

Izerwaren Order Door ajar hooks (2551) numbers For full size doors Double swinging Hook length + bracket length = working length Add 25 mm for working length Hook length: 33.050 50 mm - 2 ' 75 mm - 3" 33.075 100 mm - 4" 33.100 125 mm - 5" 33.125 33.150 150 mm - 57/8" 175 mm - 67/8" 33.175 200 mm - 7 7/8" 33.200 *)

33.065A 33.065F all sizes in inches approximate

304 STAINLESS STEEL Door stay. Heavy duty with brake and endstop. 235 mm travel, Angle model 235 mm travel, Flush model

See page 3-3-1 for details

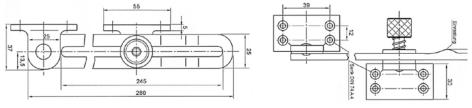


Ajar Hooks: Hook length (A): 2", 3", 4" 5", 5 7/8", 6 7/8", 7 7/8" (add : 1" for door to wall length)



STAINLESS STEEL

#33.065 Door stay heavy duty with brake and endstop; 235 mm travel, \simeq 9 1/4" Available with angle (33.065A) or flush (33.065F) mounted brackets. See page 3-3-1 for details



33.654B	Door stay (2654) medium duty, friction adjustable with thumb-screw Travel: 165 mm; length: 195 mm Travel: 190 mm; length: 220 mm Travel: 270 mm; length: 300 mm ALSO AVAILABLE WITH BRAKE Please check with our office For details	
		100




Door stay #33.654.A light duty, 165 mm travel; size 195 mm -slot to pivot Door stay #33.654.B light duty, 190 mm travel; size 220 mm - slot to pivot Door stay #33.654.C light duty, 270 mm travel; size 300 mm - slot to pivot

300

33.225 **Door stay**

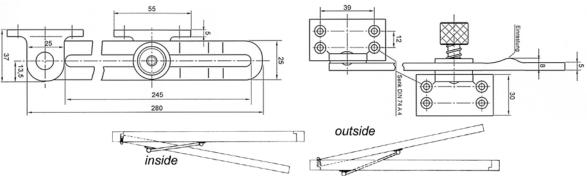
Light duty, friction adjustable with thumb-screw Travel: 95 mm

Rule of thumb size door stays: Travel length of door stays should be about equal to 1/4 of the door width.






#33.065F Door stay with flush brackets with brake and endstop polished stainless steel
STAINLESS STEEL



Installation diagrams door stay 33.065F with flush brackets



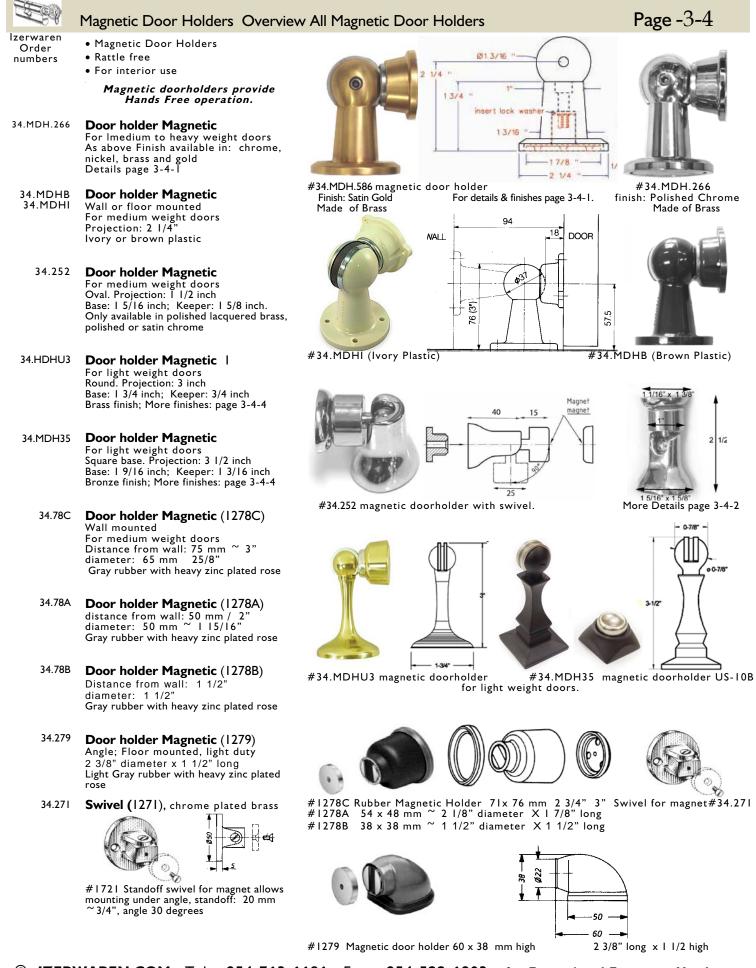


#33.065A Door stay with angle brackets with brake and endstop satin stainless steel **STAINLESS STEEL**



mounted inside.

Installation sample with angle bracket 33.065A mounted outside



© IZERWAREN.COM Tel.: 954-763-6686 Fax.: 954-522-6903 for Exceptional European Hardware



Magnetic Door Holders, Heavy Duty, brass body, Interior Grade

- Izerwaren Order Order Order Order
- Order numbers
 - For interior use

34.MDHH **Door holder Magnetic** "Heavy Duty" Pull aprox. 35-40 lbs / 17 kg Wall or floor or ceiling mounted For medium weight doors Distance wall to door 75.5 mm - 3" Brass base material, except for magnet Cup in receiver part hard nickel coated steel

Hands free operation, Can be mounted off square.

34.MDHH.266 = Polished Chrome finish 34.MDHH.566 = Satin Chrome finish 34.MDHH.256 = Polished Nickel finish 34.MDHH.556 = Satin Nickel finish 34.MDHH.286 = Polished Gold finish 34.MDHH.586 = Satin Gold finish 34.MDHH.546 = Dark Bronze finish 34.MDHH.176 = Red Bronze finish

34.MDHL... **Door holder Magnetic** "Medium Duty" Pull aprox. 18-22 lbs / 10 kg Wall or floor or ceiling mounted For medium weight doors distance: 75.5 mm - 3" Brass base material, except for magnet Cup in receiver part galvanized steel

> 34.MDHL.266 = Polished Chrome finish 34.MDHL.566 = Satin Chrome finish 34.MDHL.256 = Polished Nickel finish 34.MDHL.556 = Satin Nickel finish 34.MDHL.286 = Polished Gold finish 34.MDHL.586 = Satin Gold finish 34.MDHL.546 = Dark Bronze finish 34.MDHL.176 = Red Bronze Finish

34.MAGH Seperate set of magnets "HEAVY DUTY" 35-40 LB

34.MAGL Seperate set of magnets "MEDIUM DUTY" 18-22 LB





#34.MDH Magnetic door holder Picture finish: **Satin gold** Wall or floor or ceiling mounted; For medium weight doors distance: 75.5 mm - 3"high . Brass base material, except for magnet Cup in receiver part galvanized steel.



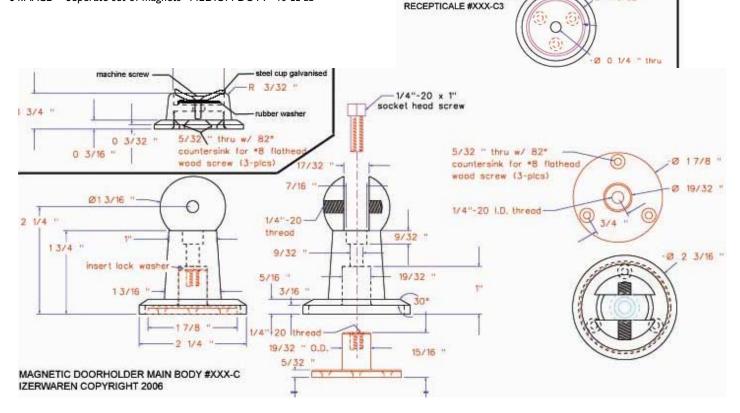
MAGNETIC DOOR HOLDER



1 19/32 "

Ø

#34.MDH in polished chrome Magnetic door holder Wall or floor or ceiling mounted; For medium weight doors distance: 75.5 mm - 3"high . Brass base material, except for magnet Cup in receiver part galvanized steel.



© IZERWAREN.COM Tel.: 954-763-6686 Fax.: 954-522-6903 for Exceptional European Hardware



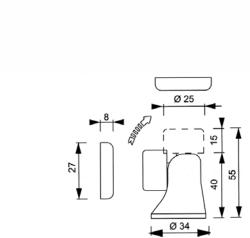


40

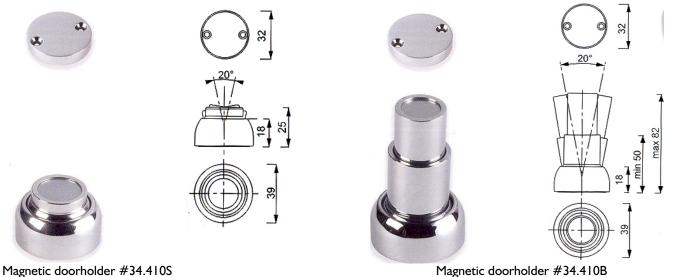
25

15

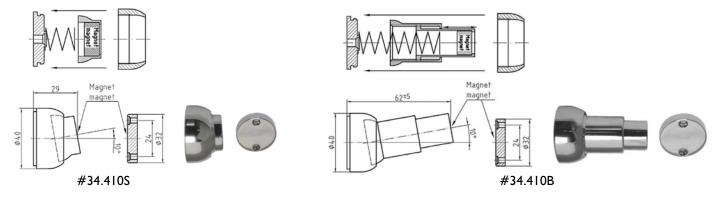
Magnet magnet



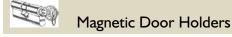
Magnetic doorholder #34.252 Polished Chrome Finish; Light duty for light weight doors



Magnetic doorholder #34.410B Polished chrome finish spring loaded, swivel; Light duty for light weight doors



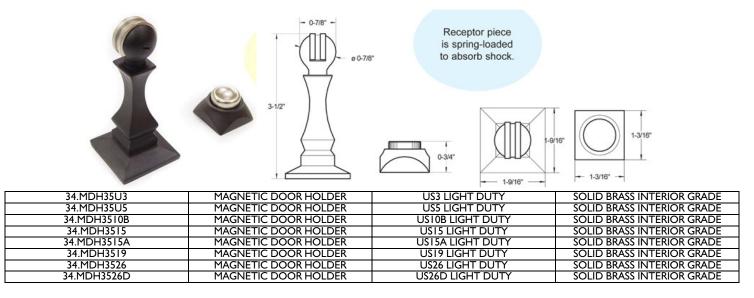
© IZERWAREN.COM Tel.: 954-763-6686 Fax.: **954-522-6903** for Exceptional European Hardware



MAGNETIC DOOR HOLDER LIGHT DUTY



34.MDHU3	MAGNETIC DOOR HOLDER	US3 LIGHT DUTY	SOLID BRASS INTERIOR GRADE
34.MDHU5	MAGNETIC DOOR HOLDER	US5 LIGHT DUTY	SOLID BRASS INTERIOR GRADE
34.MDHU10B	MAGNETIC DOOR HOLDER	USIOB LIGHT DUTY	SOLID BRASS INTERIOR GRADE
34.MDHU15	MAGNETIC DOOR HOLDER	USI5 LIGHT DUTY	SOLID BRASS INTERIOR GRADE
34.MDHU15A	MAGNETIC DOOR HOLDER	USI 5A LIGHT DUTY	SOLID BRASS INTERIOR GRADE
34.MDHU19	MAGNETIC DOOR HOLDER	USI9 LIGHT DUTY	SOLID BRASS INTERIOR GRADE
34.MDHU26	MAGNETIC DOOR HOLDER	US26 LIGHT DUTY	SOLID BRASS INTERIOR GRADE
34.MDHU26D	MAGNETIC DOOR HOLDER	US26D LIGHT DUTY	SOLID BRASS INTERIOR GRADE



Items has steel galvanized parts, interior grade.



IZERWAREN DOORCLOSER PROGRAM



#35.2390 Hydraulic door closer for medium size doors; - Force 2-6 Finish: Satin Stainless Steel or Polished Stainless Steel



#35.083H Hydraulic door closer for fire rated full size doors; - Force 7 Finish: Satin Stainless Steel or Polished Stainless Steel cover with STEEL arm and bracket



#35.2854 Hydraulic door closer with sliding arm - Force 2-4 Finish: Satin Stainless Steel or Polished Stainless Steel Interior Grade, steel parts.

316 Stainless steel Door closers

Page -3-5-0-B



#35.2390 Door closer set; with adjustable arm, standard and parallel bracket



#35.2390 Door closer set; with adjustable arm, bracket and parallel bracket



#35.2390B Door closer body force 2-6





- For medium duty applications.
- with hold open feature; position adjustable
- 316 Stainless steel door closer cover, arm, bracket
- Body aluminum, coated
- Non-handed
- adjustable closing speed for force 2-6 set
- even speed control under varying temperatures
- leak-proof construction
- adjustable latch action for force 2-6 set
- adjustable angle of opening between 70-180 degrees
- Finish: Satin or Mirror polished stainless steel cover, arm, bracket

#35.2390 Door closer set with stainless steel cover, arm, bracket Set: door closer body TS83, cover, arm, brackets and screws. Power size: EN 2/6 Force adjustable, non-handed Fully intelligent back-check providing a cushioning effect to prevent uncontrolled opening between 70 and 110 degrees. Latch action fully adjustable;

#35.083H FIRE rated door closer set with steel arm and bracket Set: door closer body TS83, arm, brackets and screws.

Power size: EN 7 NOT adjustable, non handed No other functions on the Fire Rated Door Closer; silver paint steel parts



Fire rated door closer 35.083H depicted

#35.2390B Door closer body only Door closer body TS83 force 2-6 fully adjustable. aluminum

#35.283A Cover only fitting TS83 body 316 stainless steel. Available in satin or polished stainless steel.

#35.283C Adjustable arm fitting TS 83 body 316 stainless steel. Available in satin or polished stainless steel.

#35.283C Door closer arm; 2 pieces.



#35.273 Parallel Bracket



#35.273 Parallel bracket with nylon bearings and screw on cap 316 stainless steel. Available in satin or polished stainless steel. To fit arm #35.283C

#35.271 Standard bracket fitting TS 83 body 316 stainless steel. Available in satin or polished stainless steel.

© IZERWAREN INC. Tel.: 954-763-6686 Fax.: 954-522-6903 for Exceptional European Hardware



Easy to fix and even easier to adjust. The door closer for almost every door size and application.

Decades of experience have gone into the development of the TS 83. The result is user comfort coupled with outstanding versatility. It can be adjusted to suit almost all types of door.

Plus points

For the trade

- Low inventory costs and reduced stocking requirement thanks to streamlined product range.
- Practical and effective solutions to meet special applications thanks to comprehensive choice of accessories.

For the installer

- Easy to fix.
- Can be "tailored" to the requirements of the door by simple adjustment.
- Just one model for RH (DIN-R, ISO 5) and LH (DIN-L, ISO 6) doors, and for standard and frame/lintel fixing.
- Spring strength range EN 3–6 to suit virtually every application.

SPECIFICATIONS TS 83 SERIES DOOR CLOSER BODIES

It can even be supplied with additional anti-corrosion protection for exposed applications or aggressive conditions.

Fixing couldn't be easier – and last but not least – it's engineered for excellence.

Certified to ISO 9001.

For the specifier/architect

- Compact closer design and sturdy flat-form arm assembly.
- Wide range of standard functions supplemented by optional extras.
- Suitable for fire doors.

For the user

- Optimum wall and door protection thanks to "thinking" backcheck.
- Closing speed virtually unaffected by temperature fluctuations.
- Proportionately low opening resistance thanks to high mechanical efficiency.

Data and features		TS	TS 83	
Closing force adjustable	Size	EN	EN	
		3–6	7	
Standard doors ¹⁾	≤ 1400 mm	•	-	
	≤ 1600 mm	-	•	
External doors,	≤ 1400 mm	•	-	
outward opening ¹⁾	≤ 1600 mm	-	•	
For fire and	≤ 1400 mm	•	-	
smoke check doors ¹⁾	≤ 1600 mm	_	•	
Non-handed		•	•	
Arm assembly type	Standard	•	•	
	Flatform	•	•	
	Slide channel	-	-	
Closing force variable by means of	of adjustment screw	•	-	
Closing speed	180° – 15°	•	-	
adjustable at 2 separate valves	15° - 0°	•	-	
Closing speed variable by means	of valve adjustment	-	•	
Adjustable latching action	by arm	•	•	
Backcheck	self-regulating	•	•	
	adjustable			
	at valve	•	•	
Delayed action variable at valve		0	-	
Hold-open		0	0	
Weight in kg		1.7	3.3	
Dimensions in mm	Length	245	293	
	Overall depth	46	47.5	
	Height	60	60	
Door closer tested to EN 1154		•	•	
C€ mark for construction product	S	•	•	

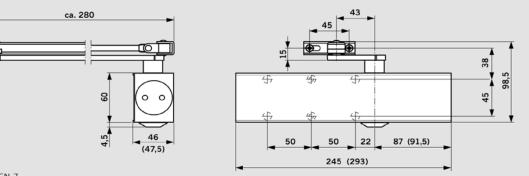
● yes - no ○ optional

¹⁾ For applications involving particularly heavy or wide doors, and doors which have to close against wind resistance, the next highest closer size or a higher spring strength should be applied.

Pcertifire

The TS 83 conforms to most recognised international standards and complies with the requirements and/or recommendations of the following:





() = EN 7

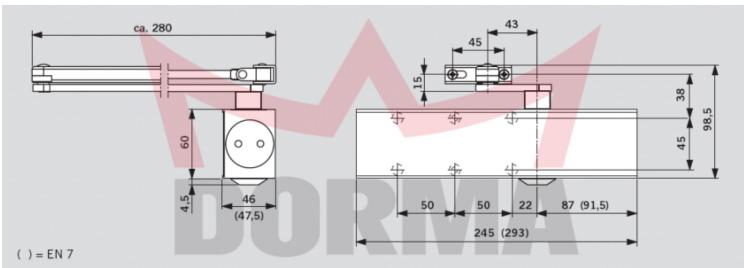
SET: #35.2390 Body TS 83 with 5 functions and force 2-5 adjustable; 316 polished stainless steel cover, adjustable arm and parallel bracket.

© IZERWAREN INC. Tel.: 954-763-6686 Fax.: 954-522-6903 for Exceptional European Hardware



Build in Door Closers Pictures and Diagram

DOOR CLOSER FOR FIRE RATED DOORS



#35.083H Heavy duty body force EN-7 with steel arm and steel bracket

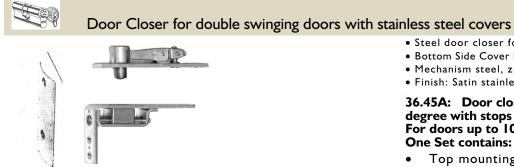
Data and features		TS	83
Variable	Spring	EN	EN
closing force	strength	3–6	7
Standard doors1)	≤ 1400 mm	•	_
	≤ 1600 mm	-	•
External doors,	≤ 1400 mm	•	-
outward opening ¹⁾	≤ 1600 mm	-	•
Fire and smoke	≤ 1400 mm	•	-
check doors:	≤ 1600 mm	-	•
Non-handed		•	•
Arm assembly type	Standard	•	•
	Flat-form	•	•
	Slide channel	-	-
Closing force			
variable by means of adjustment	variable by means of adjustment screw		-
Closing speed	180° - 15°	•	-
adjustable at 2 separate valves	15° - 0°	•	-
Closing speed			
variable by means of valve adjustment		-	•
Adjustable latching action	by arm	•	•
Backcheck	self-regulating	•	•
	adjustable at valve	•	•
Delayed action variable at valve		0	-
Hold-open		0	0
Weight in kg		1.7	3.3
Dimensions in mm	Length	245	293
	Overall depth	46	47.5
	Height	60	60
Door closer tested to EN 1154		•	٠
CE mark for construction products			•

¹⁾ For applications involving particularly heavy or wide doors, and doors which have to close against wind resistance, the next highest closer size or a higher spring strength should be applied.



#35.083H FOR FIRE RATED DOORS Heavy duty body force EN-7 with silver coated steel arm and steel bracket

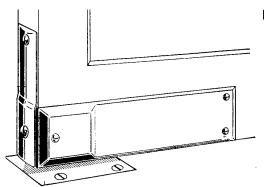
© IZERWAREN INC. Tel.: 954-763-6686 Fax.: 954-522-6903 for Exceptional European Hardware



Top pivoting bracket; Cover Plate, Plunger and Receiver



Showing: Adjustable mechanism for force with stainless steel cover plate and heel plate; Stops at 90 degree either side, spring loaded. Mortises in the bottom of the door



Showing: Side Cover Plates stainless steel, heel plate aluminum Bottom plate cast aluminum Finish cover plates: Satin or polished



Sideways adjustable bottom plate included. Allows for aligning door with frame

• Steel door closer for double swinging doors interior grade

Page -3-6-0

- Bottom Side Cover Plates, 304 stainless steel
- Mechanism steel, zinc plated.
- Finish: Satin stainless steel.

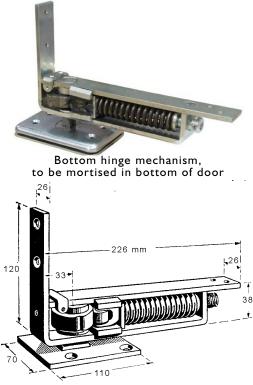
36.45A: Door closer, swinging 180 degrees 90 degree with stops at 90 degree open either side. For doors up to 100 kg. **One Set contains:**

- Top mounting bracket (adjustable, mounts in door jamb)
- Doorcloser mechanism, spring loaded, mounts in bottom of door
- bottom plate, mounts on floor, adjustable
- cover plates, 3x stainless steel for bottom, 2x aluminum for top





Top pivoting pin: Plate: 140 mm x 25 mm Showing pivot hinge pin mounted in head jamb Bracket: Top: 140 x 25 mm; Side: 75 x 25 mm Showing adjustment screws bracket mounted in door.



Showing: Pivoting mechanism with sizes in mm. Adjustable force; stops at 90 degree either side, Spring loaded. Mortises in the bottom of the door. With bottom plate